# 120V EPIQ 4 Retrofit Downlight

TYPE:

CAT:



#### Description

Versatile and affordable LED retrofit downlight in 2 finishes with either smooth or baffle insets for 4" recessed housings

#### Features

- Metal core PCB with aluminum heat sink
- Stamped aluminum trims with durable baked enamel finish
- Frosted polycarbonate lens diffuses light
- Compatible with CLIQ4 square trims in 3 finishes and either smooth or baffle inset
- Square click-on trims are injection molded heavy-duty plastic with polyurethane finish
- cETLus Listed for Type IC and wet locations

#### Mounting

Retrofit: Steel torsion clips secure downlight into most standard 4" cans (requires 3-7/8" clearance) with E26 sockets; Compatible with AL4-ICAT recessed housing (sold separately)

#### Applications

General Lighting LED Retrofit

#### Warranty

5 years









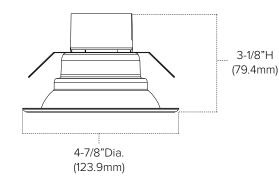
### Technical Information

PROJECT:

LOCATION:

Voltage	120V AC, 60Hz				
ССТ	2700К			4000K	
Series	E4-B27		E4-27		E4-B40
Finish	DB	WH	DB	WH	WH
Lumens	630	8117	630	765	884
Wattage	9.5W				
CRI	90+				
Inset	Baffle		Smooth		Baffle
Beam Angle	86°				
Dimming	5-100% with most standard incandescent (TRIAC) and low-voltage electronic dimmers				
Rating	Energy Star; cETLus Listed; Type IC; Wet location				
Rated Life	35,000 Hours				

#### E4 Module Profile View



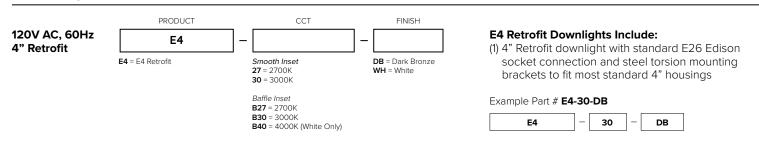
E4 Module Plan View







### Ordering Information



# Compatible Dimmers

Brand	Model #	Туре	Dimming Range	Notes
Lutron® Diva	DVCL-153PH	Universal (CFL/LED/Incandescent)	5-100%	
Lutron® Skylark	S-600PH	Incandescent	5-100%	
Leviton <sup>®</sup> Sureslide	6613	Incandescent	5-100%	

Minimum loads may apply. Dimmer performance may vary in field application due to unknown external factors. Dimmers not included on the chart above are not necessarily incompatible; they have yet to be fully evaluated. Please reference dimmer manufacturer's instructions for more detailed information regarding performance and compatibility.

### Accessories

Image	Part Number	Description	
	Q4-DB	Square CLIQ Trim for E4; Smooth inset; Dark Bronze finish	
E	Q4-NK	Square CLIQ Trim for E4; Smooth inset; Nickel finish	Q4 Cliq Trim Profile View
0	Q4-WH	Square CLIQ Trim for E4; Smooth inset; White finish	4711
	Q4-B-DB	Square CLIQ Trim for E4; Baffle inset; Dark Bronze finish	1"H (25.4mm)
F	Q4-B-NK	Square CLIQ Trim for E4; Baffle inset; Nickel finish	
	Q4-B-WH	Square CLIQ Trim for E4; Baffle inset; White finish	6-1/4"W
	AL4-ICAT	4" Universal Airtight Type IC rated recessed housing; 120V AC, 60Hz; 50W Max (non-LED); cETLus Listed; New construction only	(158.75mm)
20	AL-GU24	GU24 conversion adaptor for Title 24 compliance (replaces E26 adaptor); Includes 8" lead wire	

CLIQ Trims are only compatible with EPIQ series downlights.

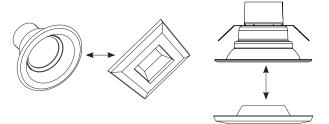


### Additional Information

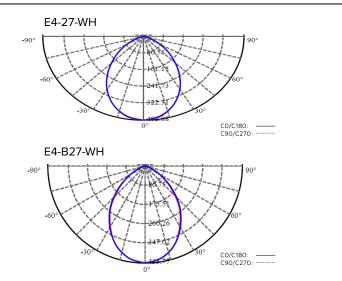
Minimum Height Requirements

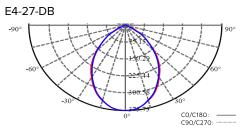
Minimum Height Requirement	Location	
3-7/8" (111.2mm)	Indoor/Outdoor Dry, damp, or wet location	

Using CLIQ trims with EPIQ downlights

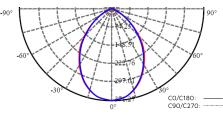


### Photometrics





#### E4-B27-DB



# NOTES