

QUICK DISC PIR

120V Surface Mount Downlight

The Quick Disc is a surface mount LED downlight for use with most standard junction boxes. Installation is fast and easy due to its unique screw-through mounting system that connects the downlight straight to the junction box. The Quick Disc PIR includes an attached motion sensor.

- 3000K color temperature with 90+ CRI
- 4" and 6" trim sizes with up to 950 lumens
- · Low profile design, as little as 1" high
- · Quick and easy design for fast installs
- · Polycarbonate lens for diffused soft light
- · aluminum housing
- 50.000 hours rated life
- · ENERGY STAR certified
- · cETLus Listed for damp locations
- · JA8 and Closet Rated

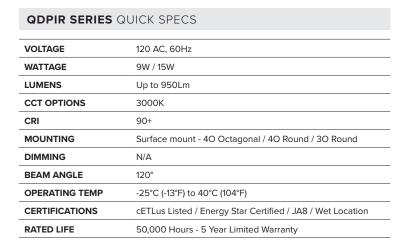
















QD4PIR-30-WH



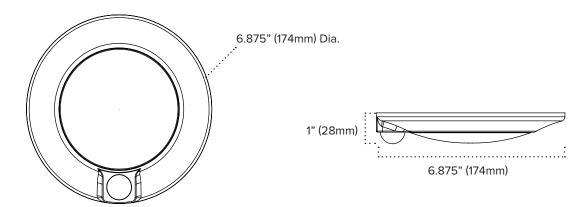
QD6PIR-30-WH

QDPIR SERIES ORDERING INFORMATION								
ITEM NUMBER	DESCRIPTION	FINISH	VOLTAGE	ССТ	CRI	LUMENS	WATTAGE	DIMMING
QD4PIR-30-WH	Quick Dis PIR 4	White	120V	3000K	90+	600Lm	9W	N/A
QD6PIR-30-WH	Quick Disc PIR 6	White	120V	3000K	90+	950Lm	15W	N/A

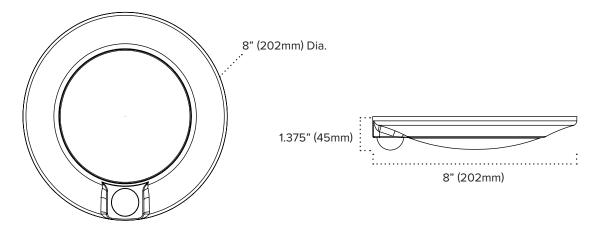


QUICK DISC PIR DIMENSIONS

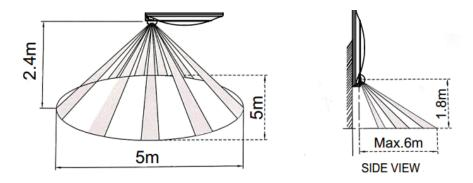
QD4PIR



QD6PIR



QUICK DISC PIR SENSOR DETECTION RANGE

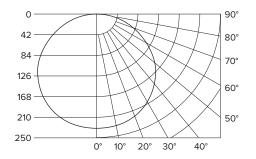




QUICK DISC PIR PHOTOMETRICS

QD4PIR-

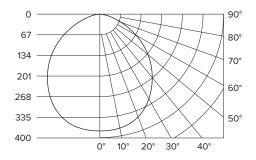
PART NUMBER	QD4PIR-30-WH
BEAM SPREAD	108.3°
LUMENS	642.43 Lm
WATTAGE	10W
EFFICACY	66.5 Lm/W
ССТ	3000K
CRI	94.3



Foot Ca	andles	Beam Dia.		
14.1	4'\	11.1'		
6.2	6'	16.6'		
3.5	8'	22.1'		
2.2	10'	27.7'		
1.6	12'	33.2'		
1.1	14'	38.8'		
Distance From Light				

QD6PIR-

PART NUMBER	QD6PIR-30-WH
BEAM SPREAD	104.9°
LUMENS	987.85 Lm
WATTAGE	15W
EFFICACY	66 Lm/W
ССТ	3000K
CRI	93.2



Foot Ca	andles	Beam Dia.		
22.4	4'\	10.4		
10.0	6'	15.6'		
5.6	8'	20.8'		
3.6	10'	26.0'		
2.5	12'	31.2'		
1.8	14'	36.4		
Distance From Light				